

Intuition meets innovation –

the PistenBully 600



5,250 mm 4,410 mm





- Clean 6-cylinder engine with 455 hp (339 kW) and powerful torque (EU Stage V)
- Reduced weight coupled with increased performance for maximum power-to-weight ratio and with its improved climbability
- Intuitive and patented joystick for proportional control of 4 blade functions at the same time
- Patented iTerminal with 10-inch touch display and color highlighting of active vehicle systems for simple operation
- Ergonomic and patented unit of seat, steering wheel, armrest and joystick with individual adjustment options
- Patented assist systems like SlopeTracer, AutoTracer and AutoWinch means perfect grooming results, side hold and maneuverability
- Reinforced chassis with 4 drawn and adjustable running axles superior thrust performance
- LED-lights, LED-headlights and rear camera for best all-round visibility

		600 / 600 W
without tracks		2,500 mm
over 6-belt CombiPlus Track 1,648	mm	4,210 mm
over 7-belt CombiPlus Track 1,648	mm	4,210 mm
over Steel Tracks 1,648 mm		4,210 mm
over X-Track 975 mm		3,150 mm
over AFT Comfort 5.5 m with		
hydr. foldable side finishers	5,480 –	6,170 mm
Width open		5,250 mm
Width closed		4,410 mm
Height		1,170 mm
Overall		2,880 mm
Over winch operating range		3,280 mm
when driver's cab tilted		3,360 mm
ce		350 mm
with blade and tiller		8,920 mm
Length		1,890 mm
Width		1,920 mm
Length	1	1,000 mm
Width		6,000 mm
Height		3,500 mm
	over 6-belt CombiPlus Track 1,648 over 7-belt CombiPlus Track 1,648 over Steel Tracks 1,648 mm over X-Track 975 mm over AFT Comfort 5.5 m with hydr. foldable side finishers Width open Width closed Height Overall Over winch operating range when driver's cab tilted ce with blade and tiller Length Width Length Width	over 6-belt CombiPlus Track 1,648 mm over 7-belt CombiPlus Track 1,648 mm over Steel Tracks 1,648 mm over X-Track 975 mm over AFT Comfort 5.5 m with hydr. foldable side finishers 5,480 — Width open Width closed Height Overall Over winch operating range when driver's cab tilted ce with blade and tiller Length Width Length 1 Width

Winch superstructure continuous, automatic		45 kN/4.6 t	
Rope diamete	er		11 mm
Rope length			1,050 m
Usable rope le	ength		1,000 m
Rope breaking	g strength		135 kN/13.8 t
Weight (wincl	h, rope, superstructure)		2,110 kg
Weight		600	600 W
Tare weight	Veh. without tracks/ QMS	6,520 kg	8,930 kg
	X-Track 975 mm	1,280 kg	1,280 kg
	6-belt CombiPlus Tracks 1,648 mm	2,180 kg	2,180 kg
	7-belt CombiPlus Track 1,648 mm	2,020 kg	2,020 kg
	Steel Track 1,648 mm	2,500 kg	2,500 kg
Working weight	Veh. with CombiPlus Track/Blade/Tiller	10,780 kg	13,190 kg
Perm. total w	eight	13,500 kg	14,500 kg
Payload load	area	1,500 kg	2,500 kg

Winch superstructure

Power-to-weight ratio

38.89 kg/KW

31.79 kg/KW

600 W

Comfort heating system	With automatic function and continuous temperature adjustment
Comfort driver's seat	Air-suspended, multi-adjustable mechanically and pneumatically, seat heating unit and seat ventilation
Control elements	Joystick for 4 simultaneous movements, iTerminal, armrest
Windows	Heated front and rear windows, sliding, heated side windows
Exterior mirrors	Heated and electrically adjustable, wide-angle
Windshield wipers	Coolant-heated, windshield wash system (winch only)

Electrics

Low-voltage system	24 V
Alternator	24 V / 180 A
Batteries	2 x 12 V/152 Ah
Cold start rating	1,130 A
Lighting	
Front	4 LED-headlights
	2 LED-working lights
	2 halogen-worklights (BladeFlap)
Rear	2 LED-working lights
	2 LED-worklights (TillerFlap)
Side (supporting frame)	2 LED-worklights (SideFinder)

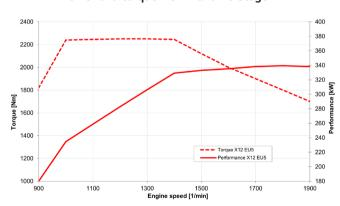
1 LED-spotlight

Attachments

AllWayBlade 4.4 m	with snow gun bracket
AlpineFlexTiller Comfort 5.5 m	with hydr. foldable side finishers, hydr. lock and LED lighting

Drive characteristics	600	600 W
Speed	0 – 23 km/h,	0 – 20 km/h,
	infinitely variable	infinitely variable
Speed with winch in operation	ion 0 – 17 km/h	
Grade ability	up to 100 %	
Turning radius	on the spot	

Power and torque Tier 4f and EU Stage V



Engine

cabin roof

Cummins X 12
6
11.80 l / 11,800 ccm
339 kW / 455 hp
Tier 4f and EU Stage V
2,250 Nm / 1,200 rpm
300 l
381
from 19.5 I/h
175 ccm
125 ccm
105 ccm
2 x 63 ccm

Options

Stick control
Hydraulic oil preheater
Front high-pressure connection (technical set)
Auxiliary heating (coolant circuit)
Automatic air conditioning
Sound package (Alpine subwoofer and booster)
SNOWsat measurement of snow depth and fleet managemnt
Charge pressure reduction cold start aid
Trailer hitch
1,400 m winch rope
Foldable transportation gallery or NoDeck Version
Preparation VarioTrackDesigner for trail track devices
Additional tank 120 l