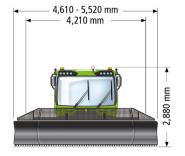
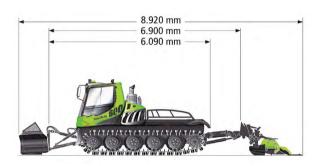
The cleanest and quietest. PistenBully 600 E+

PistenTShily 600 E+





- Clean 6-cylinder engine with 512 hp (382 kW), EU Stage V
- Electric drive with outstanding efficiency and consistently high torque for a completely new driving sensation with incredible motive power
- Diesel-electric drive delivers performance, economy and eco-friendliness
- Intuitive and patented joystick for proportional control of 4 blade functions at the same time
- Patented iTerminal with 10-inch touch display and color highlighting of active vehicle systems for simple operation
- Ergonomic and patented unit of seat, steering wheel, armrest and joystick with individual adjustment options
- Patented assistance systems like SlopeTracer and Auto-Tracer for perfect slope preparation results, lateral slope compensation and maneuverability
- Reinforced chassis with 4 drawn and adjustable running axles for unsurpassed pushing performance
- LED lights, LED headlights and rear camera for best all-round visibility

Dimensions

Width	without tracks		2,500 mm
	over 7-belt CombiPlus Track 1,64	8 mm	4,210 mm
	over 6-belt CombiPlus Track 1,64	8 mm	4,210 mm
	over Steel Tracks 1,648 mm		4,210 mm
	over X-track 975 mm		3,150 mm
	over AFT Comfort 5.5 m with		
	hydr. foldable side finishers	5,480	– 6,170 mm
Blade	Width open		5,520 mm
	Width closed		4,610 mm
	Height		1,290 mm
Height	overall		2,880 mm
	when driver's cab tilted		3,360 mm
Ground clearar	ice		350 mm
Length	with blade and tiller		8,920 mm
Deck area	Length		1,890 mm
	Width		1,920 mm
Recommended	Length		11,000 mm
garage size	Width		6,000 mm
	Height		3,500 mm

Weight

5		
Tare weight	Veh. without tracks/QMS	7,700 kg
	X-track 975 mm	1,315 kg
	7-belt CombiPlus Track 1,648 mm	2,080 kg
	6-belt CombiPlus Track 1,648 mm	2,240 kg
	Steel Track 1,648 mm	2,540 kg
Working	Veh. with CombiPlus Track/	12,090 kg
weight	Blade/Tiller	
perm. total w	eight	14,500 kg
Payload load	area	1,500 kg
Power-to-wei	ght ratio	31.65 kg/KW

Strong, efficient, eco-friendly

• Lower CO₂ and NO_x emissions

• Lower fuel consumption

- Significantly lower operating costs
- Maximum thrust available right from the bottom end of the rpm range
- Long-life, low-maintenance electric drivetrain

Lower noise levels

Cab	
Comfort heating	With automatic function and continuous
system	temperature adjustment
Driver's seat	Air-sprung comfort, multi-adjustable
	mechanically and pneumatically,
	seat heating and ventilation
Control elements	Joystick for 4 simultaneous movements,
	iTerminal, armrest
Windows	Heated front and rear windows, sliding,
	heated side windows
Exterior mirrors	Heated and electrically adjustable,
	wide-angle
Windshield wipers	Coolant-heated

Electrics	
Low-voltage system	24V
Alternator	24V/180 A
Batteries	2x12V/152Ah
Cold start rating	1,130A
Lighting	
Front	4 LED headlights
	4 LED working lights
	2 LED working lights (BladeFlap)

Rear

Cabin roof

Side (supporting frame)

4 LED working lights

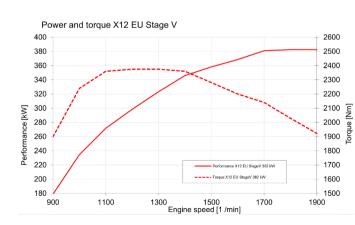
1 LED spotlight

2 LED working lights (TillerFlap) 2 LED working lights (SideFinder)

Attachments	
AllWayBlade 4.6 m	with snow gun bracket
AlpineFlexTiller Comfort 5.5 m	with hydr. foldable side finishers, hydr. lock and LED lighting
NordicFlexTiller Comfort 5.5 m	with hydr. foldable side finishers, hydr. lock and LED lighting

Drive characteristics

Speed	0 – 20 km / h, infinitely variable
Grade ability	up to 100 %
Turning radius	on the spot



Engine	
Туре	Cummins X 12
Number of cylinders	6
Capacity	11.801/11,800 ccm
Power output (ECE)	382 kW / 512 hp
Emission standard	EU Stage V
Max. torque	2,375 Nm/1,200 rpm
Tank capacity	3001
Tank capacity DEF (AdBlue®)	381
Fuel consumption	from 171/h
Generators	140 kW/650V
Propulsion drive	140 kW/650V
Tiller drive pump	125 ccm

Options
Stick control
Hydraulic oil preheater
Front high-pressure connection (technical set)
Profi-Sound package (Alpine subwoofer and booster)
SNOWsat measurement of snow depth and fleet managemen
Harness belt
2- /3- /4-Track setting pan
oldable transportation gallery
Additional tank 1201